Thinking of you

Washer extractor QuickWash

Features and benefits

- A knob for simple programme selection and start
- Large, clear display
- AWS Automatic Weighing System with Compass Control determine the wash load and adopt the water intake accordingly. Savings on water and energy if machine is not fully loaded
- Front-mounted detergent drawer with four compartments for powder or liquid detergent
- High extraction force for efficient dewatering
- Panels and frame made from galvanized steel
- · Inner and outer drums made from stainless steel
- Powder coated black front panel, side panels and top cover
- Strong door and hinges. Easy-grip, ergonomic door handle which makes the door easy to open and close
- Drain pump
- · Frequency-controlled motor with no carbon or brushes
- Door seal in the door, does not wear when the machine is loaded and unloaded

Main options

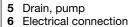
- This machine can be upgraded to include the "Towel" programme range for washing very dirty towels, cloths or clothes
- Stacking kit to install tumble dryer QuickDry on top to save space
- Plinths for raising the machine to a comfortable height (height 100 mm when installed with a tumble dryer, or 290 mm)
- Connecting hoses

Main specifications			QuickWash	
Max. capacity		kg	5.5	
Drum,	volume	litre	53	
	diameter	ø mm	452	
Extraction		rpm	1300	
G-factor			425	
Heating alternatives, electricity		kW	4.4 / 2.2 / 2.8	
Consumpti	ion data "Normal 60°C" *			
Total time		min	44 / 56 / 50	
Water consumption		litre	67	
Energy consumption (motor/heating)		kWh	0.15/0.85	
* Water temperature 15°C cold water.				

Certified in accordance with ISO 9001 and ISO 14001.

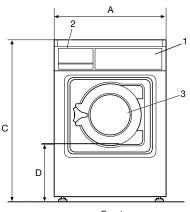


Electrical	connections*	QuickWash					
Heating	Voltage						
El.	400V 3NAC 50 Hz	kW(A)	4.7 (10)				
	240V 1NAC 50 Hz 240V 1NAC 50 Hz	kW(A) kW(A)	2.4 (13) 3.1 (13)				
		~~~~	3.1 (13)				
Water con	nections	20					
Water valves DN			200-500				
Water pressure		kPa	17				
	Capacity at 300 kPa I/mi Draining capacity I/mi		25 20				
Max. draini		<i>"</i>	20				
Floor requ	irements	20					
Frequency of the dynamic force Hz			1.02±0.3				
Max floor lo	oad at extraction	kN					
Sound leve	els		68				
Sound pow	ver level**	dB(A)					
Heat emis	sion	5					
% of instal	led power, max						
Shipping c	lata	99					
		net, kg	109				
Shipping v	olume	crated, kg m³	0.47				
Shipping volume m ³ Accessories							
Stacking ki		x					
QuickDry		~					
	ase, 290 mm, and galva	х					
	acking installation, 100						
Dimensior	is in mm	595					
A Width B Depth			680 850				
C Height			305				
D			660				
F			80 60				
G			90				
н			80				
I K			650 ± 50				
1 Control	panel						
2 Soap bo							
3 Door opening ø255 4 Cold water							
4 Cold wa 5 Drain. p							

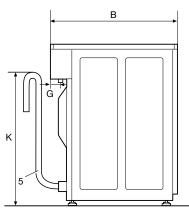


Other voltages available, see installation manual

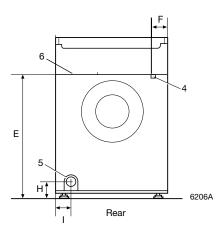
** According to IEC 60704







Side view, pump



We reserve the right to alter specifications without notice. Art. No. 471151351/2010.08.30

Thinking of you